

STEM Sports

science • technology engineering • math • sports

**BASEBALL** 

Module 4.0

The Art of Pitching GRADES 3<sup>rd</sup> – 5<sup>th</sup>



vviiat bo i oa i v

Supplies Provided
Worksheets, Baseballs
and Radar Gun

**Materials Needed** 

Pencils and Smartphone or Tablet







### **Test Your Knowledge**

Have your students take this lesson's assessment prior to engaging by visiting:

https://stemsports.com/assessments/
If you have limited digital capability,
please email Info@STEMSports.com
to access the Assessment & Key.





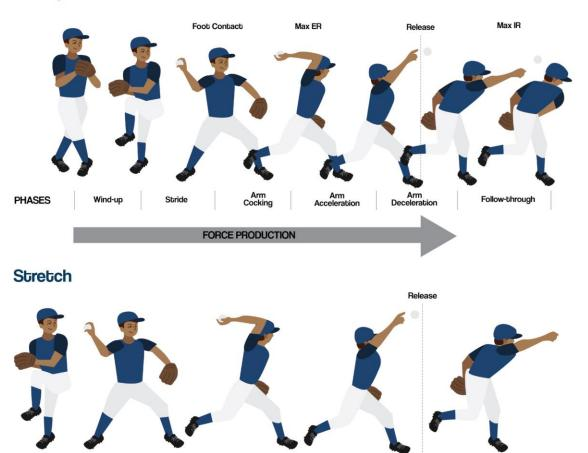
# Why are some throws faster than others?





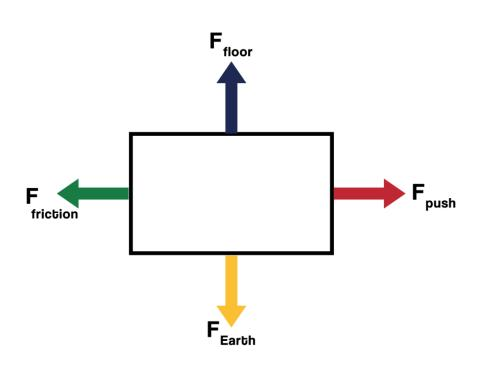
Identify key similarities and differences of throwing techniques to generate speed. Use the worksheet as a guide.

#### Wind-up









Learn about Balanced and Unbalanced Forces and how each plays a role in pitching.



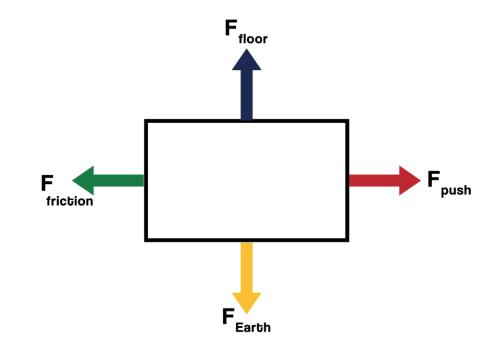


Complete an experiment that tests your skills as a pitcher using both the wind-up and stretch positions.





Complete a force diagram based your pitches from the wind-up and stretch. Use the worksheet as a guide.







#### What Did You Learn?

Have your students retake this lesson's assessment to effectively evaluate their comprehension by visiting: <a href="https://stemsports.com/assessments/">https://stemsports.com/assessments/</a>. If you have limited digital capability, please email Info@STEMSports.com to access the Assessment & Key.







#### **Challenge Yourself!**

Design your own controlled experience using a baseball bat as the independent variable.





#### What is your Dream Job?

### STEM Jobs in Sports

- Videographer
- Sports Statistical Analyst
- Performance Coach
- Baseball Engineer
- Computer/Application Coder (App)



## Want to continue the education? Visit us at https://stemsports.com/ Tag us @stemsportsusa















STEMSportsUSA @STEMSportsUSA STEMSportsUSA

STEMSportsUSA/pins @STEMSportsUSA

STEM Sports

